

SNAP-Ed Physical Activity Access Project 2020 Survey Results

INRCOG | PARTNERS FOR PROGRESS

Developing Strong Local Government through Regional Cooperation

229 E Park Avenue | Waterloo Iowa 50703 | P (319) 235-0311 | F (319) 235-2891 | www.inrcog.org

Surveyed Population



Crossroads Square Apartments



Stokes Manor



Camelot Senior Housing



Survey Locations

Stokes Estate

Stokes Manor

Crossroads Square Apartments Camelot Senior Housing

Surveyed Population



Crossroads Square Apartments



Stokes Manor



Camelot Senior Housing



Response Rates



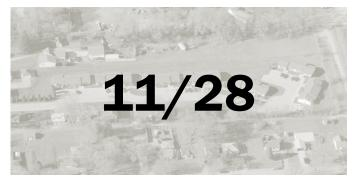
Crossroads Square Apartments



Stokes Manor



Camelot Senior Housing



Response Rates



Crossroads Square Apartments



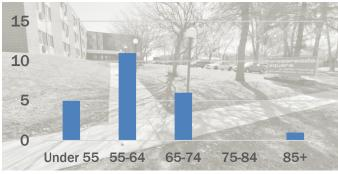
Stokes Manor



Camelot Senior Housing



Respondent Age



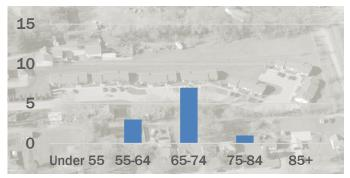
Crossroads Square Apartments



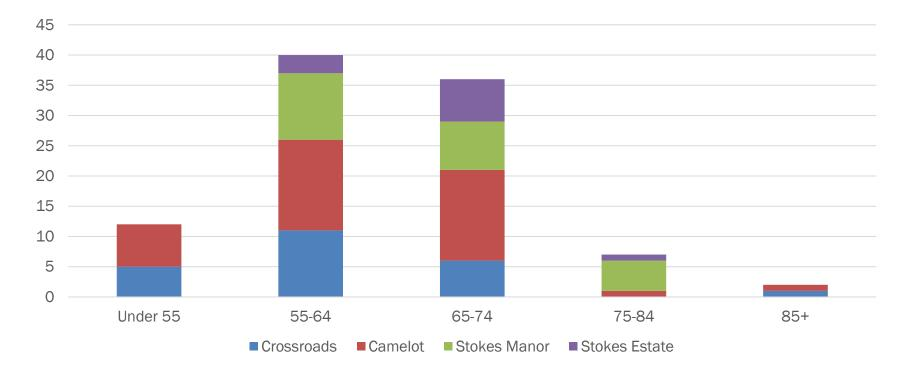
Stokes Manor




Camelot Senior Housing




Respondent Age




Respondent Race




Crossroads Square Apartments



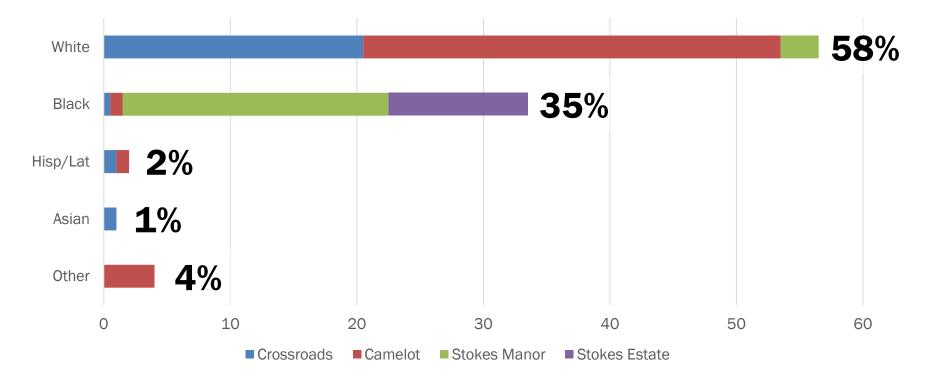
Stokes Manor



Camelot Senior Housing



Respondent Race



English not primary language



Crossroads Square Apartments

20%

Camelot Senior Housing

33%



Stokes Manor

Overall



Bosnian population (imputed)



Crossroads Square Apartments




Camelot Senior Housing

Overall




Driven a vehicle in past year



Stokes Manor

Ridden a MET bus in past year



Stokes Manor

Ridden a bicycle in past year

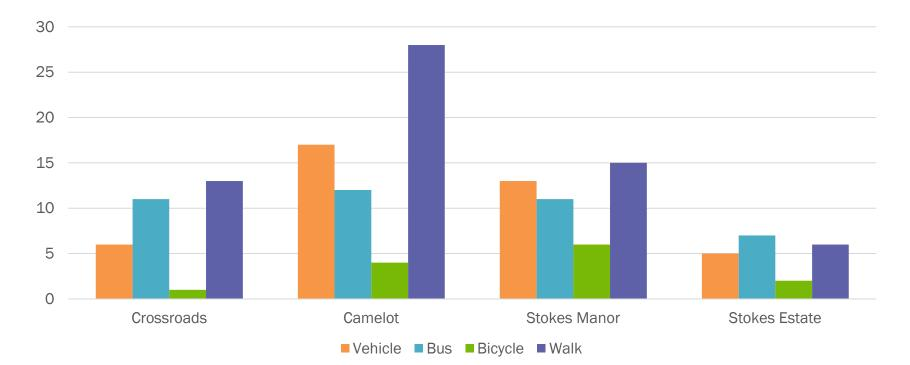


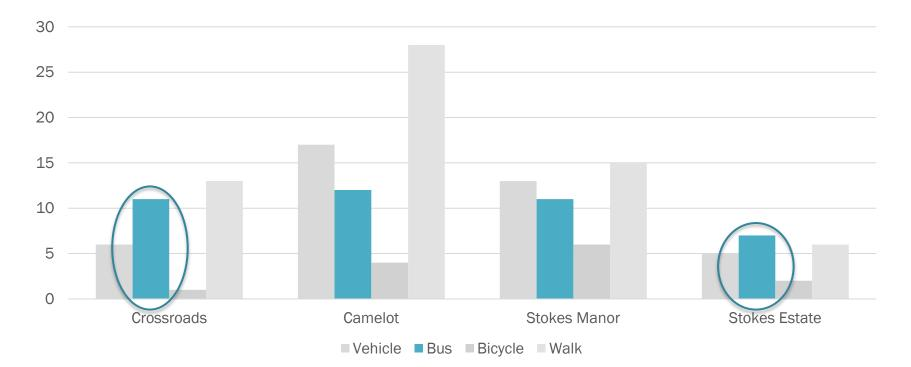
Stokes Manor

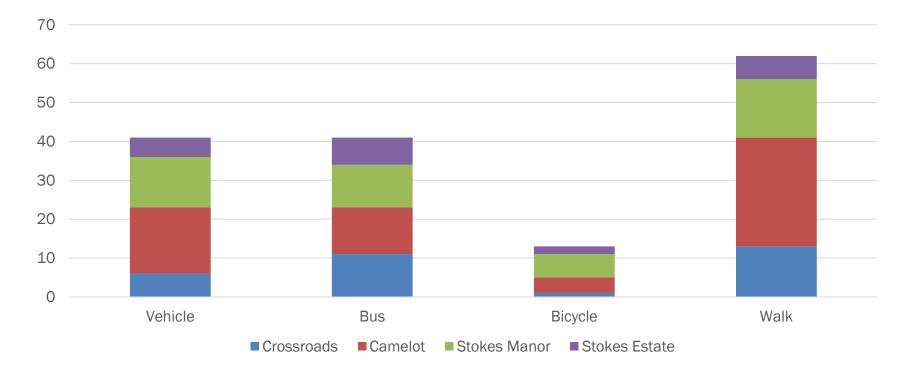
Walk at least "a few times each month"



Stokes Manor







Comparing to other data





American Community Survey

National Household Travel Survey



Bicycling rates

ACS	NHTS Add-on	PAA Project
Commute by bike	Bike a few times a year	Low-income seniors biked in past year
0.6%	41.6%	13.4%



Bus ridership

ACS	NHTS Add-on	PAA Project
Commute by bus	Use transit a few times a year	Low-income seniors used transit in past year
0.5%	18.7%	42.3%

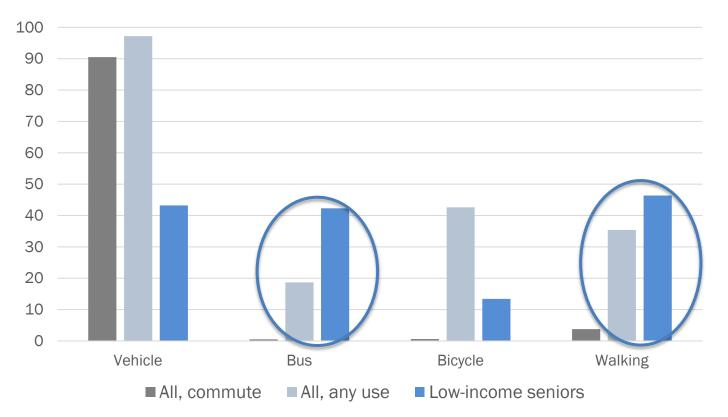
🕞 Car use

ACS	NHTS Add-on	PAA Project
Commute by car	Use car for travel a few times a year	Low-income seniors driven a car in past year
90.5%	97.2%	43.2%



Walking rates

ACS	NHTS Add-on	PAA Project
Commute by walking	Walk a few times a week for travel	Low-income seniors walk a few times a week
3.8%	35.4%	46.4%





SNAP-Ed Physical Activity Access Project 2020 Survey Results

INRCOG | PARTNERS FOR PROGRESS

Developing Strong Local Government through Regional Cooperation

229 E Park Avenue | Waterloo Iowa 50703 | P (319) 235-0311 | F (319) 235-2891 | www.inrcog.org